

NOTES. UNLESS OTTERWISE STECTIED

C

В

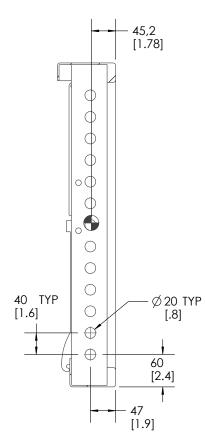
A

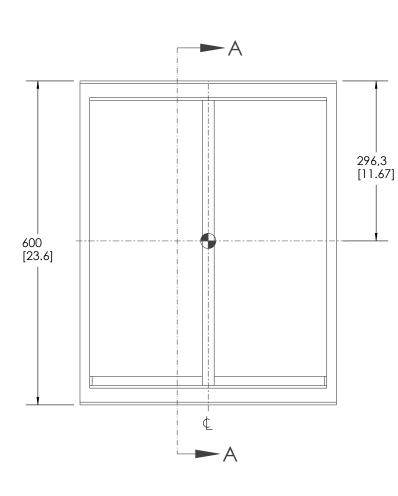
8

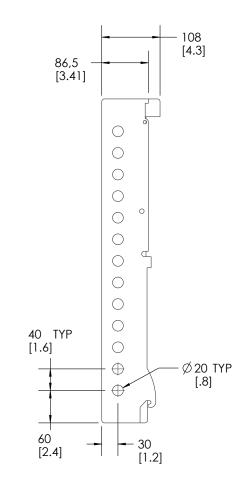
1. NET WEIGHT APPROX. 11.1 KG [24.4 LBS].

D 2. PARTS ARE SYMMETRICAL ABOUT CENTER LINES UNLESS OTHERWISE NOTED.

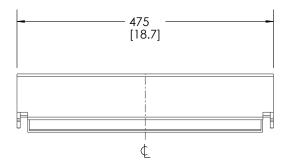
3. SYMBOL INDICATES CENTER OF GRAVITY.







SECTION A-A



5

4

4

6

UNLESS OTHERWISE DIMENSIONS ARE IN TOLERANCES ARE: DECIMALS .X ± 3.0 [.12] .XX ± MATERIAL SEE NO FINISH SEE NO DO NOT SCALE D PROJECTION SYMBO

	2 REVISION		1	]
	DESCRIPTION		BY	DATE
			MD	30-SEP-22
00000			0	
E SPECIFIED	CAD GENERATED DRAWING			C
IN MM [IN]	CAD GENERATED DRAWING DO NOT MANUALLY UPDATE APPROVALS DRAWN BY M. DAVILA		CCESSOR	-C RTHUR BOULEVARD A, CA 92626 USA
ANGLES ±1°				л, П
±۱°				
±1° NOTES	MECH ENGINEER T. AMUNDSON TECH DIRECTOR	LA	.108-AF,2	.0
±1° NOTES NOTES	T. AMUNDSON TECH DIRECTOR R. VAUCHER	SIZE CAGE CODE DWG	G. NO.	REV
±1° NOTES	T. AMUNDSON TECH DIRECTOR	SIZE CAGE CODE DWG	<sup>з. NO.</sup> G-901338	REV